



2025 TRAILERS DURABILITY MEETS
AFFORDABILITY

TABLE OF CONTENTS



Iron Clad Warranty a Dump Trailers	nd Roadside Assistance	3
DTB Model	7k-21k Dual 6" I-Beam Bumper Dump Trailer	8-9
DWB Model	14k 8" I-Beam Frame Dump Trailer	10-11
DTG Model	14k-21k Gooseneck Dump Tråiler	12-13
DDP Model	14k-21k 96" Wide Deckover Bumper Pull Trailer	14-15
DDG Model	14k-21k 96" Wide Deckover Gooseneck Dump Trailer	16-17
DMG Model	22k 102" Wide Tandem Dual Dump	18-19
DHG Model	12" I Beam Gooseneck Dump	20-21
DBG Model	14k Gooseneck Roll Off Dump Trailer	22-23
DCB Model	14k General Duty Dump	24-25
DUB Model	4" Channel Dump Trailer	26-27
Equipment Trailers		
ETB Model	10k-21k 6" Channel Equipment Bumper Pull Trailer	30-31
EWB Model	14k 8" I-Beam Equipment Bumper Pull Trailer	32-33
ETG Model	14k-22k Channel Equipment Gooseneck Trailer	34-35
	neck and Pintle Trailers	00.00
FDG14 Model	14k 10" I-Beam Deckover Gooseneck	38-39
FDP14 Model	14k 10" I-Beam Pintle Equipment Trailer	40-41
FTG14 Model	14k 12" I-Beam Deckover Gooseneck	42-43
FHG22 Model	22k Gooseneck Low-Pro Hydraulic Dove Trailer	44-45
FLG22 Model FLP22 Model	22k Gooseneck Low-Pro Equipment Trailer	40-47
	22k Deckover Pintle Trailer	40-49
FLP50 Model FXG22 Model	Super HD Pintle Trailer	50-51
Tilt Trailers	22k Tanuem Duai Deckover	52-55
TWB Model	Mini-Beam Tilt Trailer	56 5 7
TLB14 Model	10k-21k Low-Pro Bumper Pull Tilt Trailers	58 50
TDP14 Model	14k Deckover Tilt Pintle Trailer	60 61
Utility Trailers	14k Deckover fill fillite framer	00-01
UTB Model	7k & 14k Utility Trailers	34-65
Acessories	The last duting framero	J-F-00
Trailer Parts	Side Extensions, Jacks, Cold-Weather Wiring, Hydraulics, Add-Ons, Toolboxes, Tires	66-67



The North American Trailer Dealers Association is a professional business association in North America that serves the light and medium duty trailer dealers and brings them together as a unified team. For years, the trailer industry has struggled hard and waited patiently to gain financial strength, professional credibility and industry recognition. Now, the wait is finally over! By uniting the trailer dealers within a professional business association, NATDA is able to provide dealers with only the very best benefits, programs and education available.



The NATM Compliance Verification Program (CVP) is a mandatory program for all NATM member trailer manufacturers. This program involves multiple components, all of which are geared toward creating safer trailers and in turn, safer roadways.

All NATM trailer manufacturer members are required to successfully complete a compliance consultation. Once a member has done so, they are able to purchase and place NATM Compliance Decals on their trailers.

IRON CLAD WARRANTY



Iron Bull trailers are some of the best in the market, and we are happy to provide our industry-best IronClad Warranty to back them up. Our manufacturer's warranty program covers structure and components, and even adds free 24-hour roadside assistance to every trailer standard. No service contracts, no hoops to jump through, and no hassles, just take your Iron Bull Trailer to any authorized dealer for fast and friendly service.

3 YEAR
Structural Coverage

Your Iron Bull trailer is warrantied to be free from structural defects for a period three years from the date of purchase.

2 YEAR
Component Coverage

This protection warrants every component (non-structural items) on your Iron Bull trailer to be free from defects for a period of two years from the date of purchase.

2 YEAR
Free Roadside Assistance

Each Iron Bull trailer is covered by a nationwide 24/7 roadside assistance program with benefits extending to the tow vehicle.

Roadside Assistance Details:

Each Iron BullI trailer is covered for a period of two years from the date of purchase with a free roadside assistance package. Benefits include:

- Flat Tire Changes
- Towing and Road Service (tow vehicle and trailer)
- Jump Starting
- Fluid Delivery (including fuel, hydraulic & coolant)
- Lock Out Service
- On the road and off road coverage
- Consumer and commercial coverage
- All benefits extend to the tow vehicle
- Included free on every Iron Bull Trailer

The program is simple to use:

- 1) Register your new Iron Bull trailer online at www.norstarwarranty.com
- 2) Have VIN number and Plan Identifier available (found on trailer).
- Call our toll-free 24/7 dispatch line at 888-399-0327.
 A service provider will assist in locating service provider.

Roadside: 888-399-0327

For full warranty details please refer to your owner's manual or visit www.norstarwarranty.com.



THATIERS TRAILERS

OUR DUMP TRAILERS ARE BUILT TOUGH TO HANDLE ANY JOB YOU THROW AT THEM.

Designed with reinforced steel beds and high-capacity hydraulics, these trailers make heavy-duty hauling and dumping a breeze. Whether you're moving construction debris, landscaping materials, or farm loads, our reliable and efficient dump trailers provide unmatched durability and performance.

Get the job done faster, safer, and with confidence.











DTB14

14k Dual 6" I-Beam Frame

- 12-16' Lengths
- 14.999 lbs GVWR

DWB14

14k Mono 8" I-Beam Frame

- 12-16' Lengths
- 14.999 lbs GVWR

DTG14

14k Gooseneck

- 12-16' Lengths
- 14,999 lbs GVWR





Pg. 18 Pg. 12



DDP14

- 14-16' Lengths14,999 lbs GVWR

DMG22

- 20' Length Up to 24,900 lbs GVWR

DBG14

- 14-20' Lengths14,000 lbs GVWR



MORE THAN JUST A RAIL™

Ironbull has elevated dump trailers with a redesigned Side Armor™ system. This upgraded sidewall design keeps our 24-inch, 10-gauge original construction, featuring an oversized break preventing bowing and ensuring unmatched side rigidity. Enhanced Side Armor™ introduces a fully enclosed top rail made of 10-gauge steel to safeguard against potential damage during side loading. Corner reinforcements have also been strengthened offering additional welding area to reinforce the dump box. With this advanced Side Armor™ system, 7 gauge flooring, and available bed runners, every Ironbull dump trailer boasts an industry-leading dump box, allowing you to concentrate on your tasks with confidence.



CHOOSING THE RIGHT DUMP TRAILER

The right dump trailer will not only meet your hauling needs, but it will also have the durability, capacity, and features necessary to handle the types of loads you typically work with. Dump trailers are essential for anyone in the construction, landscaping, or farming industry. They provide a reliable way to transport heavy materials or equipment, making them indispensable to any work site. Selecting the right dump trailer requires consideration of several key factors. Consider the size and weight of the loads you will be hauling. Determining the size and weight helps you choose a trailer with an appropriate payload capacity. Think about the type of material you will be hauling. Certain materials may require a specific type of dump trailer, such as one with a high-sided design or a low-profile model. Evaluate the terrain you will be driving on. A dump trailer with a heavy-duty suspension system may be necessary if you go on rough terrain. Look for features that will make loading and unloading more accessible, such as a hydraulic lift system or removable sides - saving you time and effort when using the trailer. Choose a trailer compatible with your vehicle - ensure the trailer's hitching system is compatible with your vehicle's hitch receiver.

BUMPER PULLS



DTB

14k Dual 6" I-Beam Frame

- 24" Side Armor™ Body Design
- 10' 16' Lengths
- 14,999 lbs GVWR
- 7 Gauge Flooring
- 6" I Beam Frame
- 10ga 18" or 24" Steel Sides
- Slide-In Ramps
- 26" Deck Height



DWB

14k Mono 8" I-Beam Frame

- 24 "Side Armor™ Body Design
- 12' 16' Lengths
- 14,999 lbs GVWR
- 7 Gauge Flooring
- 8" I Beam Frame
- 10ga 18" or 24" Steel Sides
- Slide-In Ramps
- 28" Deck Height



DDP

14k Deckover Bumper Pull

- 10" I Beam Frame
- 14' 16' Lengths
- 14,999 lbs GVWR
- 10 Gauge Flooring
- 18" Fold Down Sides
- Slide-In Ramps
- 32" Deck Height

GOOSENECKS



DTG

14k Gooseneck

- 24" Side Armor™ Body Design
- 12 16' Lengths
- 14,999 lbs GVWR
- 12" I Beam Neck & Risers
- 3 Way Spreader Gate
- Slide-In Ramps
- 26" Deck Height



DMG

Tandem Dual Deckover

- 20' Length
- Up to 24,900 lbs GVWR
- 12" I Beam Frame, Neck & Risers
- Square Bottom Floor
- 48" 10ga Dump Sides
- Heavy Duty Slide-In Ramps
- 38" Deck Height



DBG

14k Roll-Off

- 14 20' Lengths
- Up to 20.7 Cu Yds Box Capacity
- Stackable Bins
- Full Front Toolbox
- 48" 10ga Dump Sides
- 20k Winch w Cable
- 29" Deck Height

DTB MODEL

Dual 6" I-Beam Dump Trailer





83" Bed Width

Bed Lengths

GVWR

12' - 16' ____ 14,999 lbs ____ 9,626 - 10,370 lbs

Load Capacity

STANDARD FEATURES

- Side Armor™ Body Design
- ST235/80R16 Radial Tires
- Reinforced Top Rail
- Toolbox & Front Jack Bracket
- Dual 6" I-Beam Frame (24lbs/ft)
- 7 Gauge Steel Flooring on 83" Wide Models
- 4" Tubing Bed Frame
- Full Length Bed Runners & Ramp Pockets
- 10 Gauge 18" or 24" Steel Sides
- Standard Retractable Tarp Kit
- 10k Drop-Leg Jack

- 2 5/16" Adjustable Auto Latching Coupler
- 2 7k Cambered Brake Axles (8k & Triple 7 Available)
- Multi-leaf Slipper Spring Suspension
- Black Mod Wheels*
- Spare Tire Mount
- Slide-in Ramps
- Rear Support Stand Bracket
- Three-Way Spreader Gate
- Powder Coat & Primer
- Scissor Hoist with 516 Cylinder
- Double Acting Pump Unit w/ Gravity Down

- Flow Control Valve
- Locking Pump Box
- Standard Stake Pockets
- Weld On Diamond Plate Fenders
- Four Floor Mounted 1/2" D-Rings DOT Approved Lifetime LED Lighting
- Molded Sealed Harness with Resistors
- LED Voltage Indicater in Remote Built-In 5 amp Battery Charger
- 7-Way Receiver Female Plug w/ Adapter
- 26" Deck Height





Full Length Bed Runners

WIDTH	LENGTH	GVWR	AXLES	TIRE/WHEEL	SIDES	WEIGHT
60	10	9,990	2 x 5,200 lb	225/75R16 6 Hole	18"	2,800
72	10	9,990	2 x 5,200 lb	225/75R16 6 Hole	24"	3,682
72	12	9,990	2 x 5,200 lb	225/75R16 6 Hole	24"	4,057
72	12	14,999	2 x 7,000 lb	235/80R16 8 Hole	24"	4,149
83	12	14,999	2 x 7,000 lb	235/80R16 8 Hole	24"	4,629
83	14	14,999	2 x 7,000 lb	235/80R16 8 Hole	24"	4,960
83	16	14,999	2 x 7,000 lb	235/80R16 8 Hole	24"	5,373
83	16	21,000	3 x 7,000 lb	235/80R16 8 Hole	24"	5,373

*WEIGHT OF UNITS ARE APPROXIMATES ONLY AND SUBJECT TO CHANGE DEPENDING ON OPTIONS



Rear Gate Latch



Side Armor™ System

OTB OPTIONAL FEATURES **CODE DESCRIPTION** V53 3 Stage Telescopic Cylinder 082 Tandem 8k Axles S01 **Rear Support Stands** S61 3' Side Walls S62 4' Side Walls Solar Panel Charger **S90** R90 Wireless Remote W91 **Cold Weather Harness** J58 Hydraulic 12k Jack



BASE SPECS

WIDTH	LENGTH	GVWR	AXLES	TIRE/WHEEL	FRAME	WEIGHT
83	12	14,999	2 x 7,000 lb	235/80R16 8 Hole	8" I-Beam	4,870
83	14	14,999	2 x 7,000 lb	235/80R16 8 Hole	8" I-Beam	5,170
83	16	14,999	2 x 7,000 lb	235/80R16 8 Hole	8" I-Beam	5,478

*WEIGHT OF UNITS ARE APPROXIMATES ONLY AND SUBJECT TO CHANGE DEPENDING ON OPTIONS

83" ___ 12' - 16' ___ 14,999 lbs ___ 9,521 - 10,129 lbs

Bed Width Bed Lengths GVWR Load Capacity

STANDARD FEATURES

- Side Armor™ Body Design
- 235/80R16 Radial Tires
- Reinforced Top Rail
- Toolbox & Front Jack Bracket
- 8" I-Beam Frame & Tongue (10 lbs/ft)
- 4" Tubing Bed Frame
- 7 Gauge Steel Flooring
- 3 x 3/16" Channel Crossmembers
- 10 Gauge 24" Steel Sides
- Standard Retractable Tarp Kit
- Weld On Diamond Plate Fenders
- 10k Drop-Leg Jack

- 2 5/16" Adjustable Auto Latching Coupler
- 7k or 8k Cambered Brake Axles
- Multi-leaf Slipper Spring Suspension
- Black Mod Wheels*
- Spare Tire Mount
- Slide-in Ramps
- Rear Support Stand Bracket
- Three-Way Spreader Gate
- Powder Coat & Primer
- Scissor Hoist with 516 Cylinder
- Double Acting Pump Unit w/ Gravity Down

- Flow Control Valve
- Locking Pump Box
- Standard Stake Pockets
- Four Floor Mounted 1/2" D-Rings
- DOT Approved Lighting
- · Lifetime LED Lighting
- Molded Sealed Harness with Resistors
- LED Voltage Indicater in Remote
- Built-In 5 amp Battery Charger
- 7-Way Receiver Female Plug with Adapter

• 28" Deck Height



Side Armor™ System



7 Gauge Steel Flooring



516 Scissor Hoist



3 Way Spreader Gate

DTG MODEL

I-Beam Gooseneck Dump Trailer





83" Bed Width

Bed Lengths

GVWR

12' - 16' ____ 14,999 lbs ____ 9,201 - 9,907 lbs

Load Capacity

STANDARD FEATURES

- Side Armor™ Body Design
- ST235/80 R16 LRE Radial Tires
- Reinforced Top Rail
- Slide-In Ramps
- 12" I Beam Neck and Risers
- 7 Gauge Steel Flooring
- 4" Tubing Bed Frame
- Full Length Bed Runners and Ramp Pockets
- 10 Gauge 24" Steel Sides
- Standard Retractable Tarp Kit
- Dual 10k Drop-Leg Jacks

- 2 5/16" Adjustable Auto Latching Coupler
- 7k Cambered Brake Axles
- Multi-leaf Slipper Spring Suspension
- Black Mod Wheels*
- Spare Tire Mount
- Rear Support Stand Bracket
- Three-Way Spreader Gate
- Powder Coat & Primer
- Scissor Hoist with 516 Cylinder
- Double Acting Pump Unit w/ Gravity Down
- Flow Control Valve

- Locking Pump Box
- Standard Stake Pockets
- Weld On Diamond Plate Fenders
- Four Floor Mounted 1/2" D-Rings
- DOT Approved Lifetime LED Lighting
- Molded Sealed Harness with Resistors
- LED Voltage Indicater in Remote
- Built-In 5 amp Battery Charger
- 7-Way Receiver Female Plug with Adapter
- 26" Deck Height



WIDTH	LENGTH	GVWR	AXLES	TIRE/WHEEL	SIDES	WEIGHT
83	12	14,999	2 x 7,000 lb	235/80R16 8 Hole	24"	5,092
83	14	14,999	2 x 7,000 lb	235/80R16 8 Hole	24"	5,401
83	16	14,999	2 x 7,000 lb	235/80R16 8 Hole	24"	5,798
83	16	21,000	3 x 7,000 lb	235/80R16 8 Hole	24"	6,065

*WEIGHT OF UNITS ARE APPROXIMATES ONLY AND SUBJECT TO CHANGE DEPENDING ON OPTIONS

OTG OPTIONAL FEATURES

CODE	DESCRIPTION	CODE	DESCRIPTION
082	Tandem 8k Axles	J55	2 Speed 10k Drop-Leg Jacks
D60	Deck Over Neck	J57	12k Hydraulic Jack
S01	Rear Support Stands	S90	Solar Panel Charger
S61	3' Side Walls	R90	Wireless Remote
S62	4' Side Walls	V53	3 Stage Telescopic Cylinder
W91	Cold Weather Harness		



Side Armor™ Body Design



Slide-In Ramps



Oversided Front Toolbox



3-Way Spreader Gate



Weld On Diamond Plate Fenders



Full Length Bed Runners

Photos may include optional features.



14' - 16' ____ 14,999 lbs ____ 9,928 - 10,237 lbs 96"

Bed Width

Bed Lengths

Load Capacity

STANDARD FEATURES

- 10" x 12lb I-Beam Frame
- ST235/80 R16 LRE Radial Tires
- 2 5/16" Adjustable Auto Latching Coupler
- 3" Structural Crossmembers
- 10 Gauge Floor
- 18" Fold-Down Sides
- Multi-leaf Slipper Spring Suspension
- E-Z Lube Hubs
- 2 7k Electric Brake Axles
- Slide-in Ramps

- Cambered Spring Axles
- Three-Way Spreader Gate
- Standard Retractable Tarp Kit
- Locking Pump Box
- Built In 5 Amp Charger
- Standard Stake Pockets
- 10k Drop-Leg Jack
- Scissor Hoist with 520 Cylinder
- Four 1/2" D-Rings

- Double Acting Power Unit w/ Gravity Down
- Flow Control Valve
- Black Mod Wheels*
- DOT Approved Lifetime LED Lighting
- LED Voltage Indicator in Remote
- Molded Sealed Harness with Resistors
- 7-Way Receiver Female Plug with Adapter
- Powder Coat & Primer
- 32" Deck Height

BASE SPECS

WIDTH	LENGTH	GVWR	AXLES	TIRE/WHEEL	FRAME	WEIGHT
96	14	14,999	2 x 7,000 lb	235/80R16 8 Hole	8" I-Beam	4,762
96	16	14,999	2 x 7,000 lb	235/80R16 8 Hole	8" I-Beam	5,071
96	16	21,000	3 x 7,000 lb	235/80R16 8 Hole	8" I-Beam	5,423

*WEIGHT OF UNITS ARE APPROXIMATES ONLY AND SUBJECT TO CHANGE DEPENDING ON OPTIONS







520 Scissor Hoist



Three Way Spreader Gate

DDP OPTIONAL FEATURES

CODE DESCRIPTION

Tandem 8k Axles
Solar Panel Charger
Wireless Remote
Cold Weather Harness
J58
Hydraulic Jack





32" Deck Height, 18" Fold Down Sides



Triple Axle Available

DDG MODEL

Deckover GN Dump with Fold Down Sides







520 Scissor Hoist

Our DDP features an elevated deck designed to accommodate 10-gauge fold-down sides and a bed width of 96". Every deckover comes standard with a robust 10" I-Beam frame, 3-inch channel crossmembers, a 10-gauge smooth steel floor, 2 - 5/16" couplers, a 3 way spreader gate, and other premium features, ensuring a high-quality and durable solution for your hauling needs.

TRONBULL.

BOX CAPACITY (CUBIC YARDS)

SIZE	BASE
96x14	6.2
96x16	7.1

96"Bed Width

16'

Bed Length

21,000 lbs

GVWR

15,220 lbs

Load Capacity

STANDARD FEATURES

- 10" x 12lb I Beam Frame
- ST235/80 R16 LRE Radial Tires
- 2 5/16" Adjustable Auto Latching Coupler
- 3" Structural Crossmembers
- 10 Gauge Floor
- 18" Fold-Down Sides
- Multi-leaf Slipper Spring Suspension
- E-Z Lube Hubs
- 2 7k Electric Brake Axles

- Standard Stake Pockets
- Cambered Spring Axles
- Three-Way Spreader Gate
- Standard Retractable Tarp Kit
- Slide-in Ramps
- 2 10k Drop-Leg Jack
- Scissor Hoist with 520 Cylinder
- Flow Control Valve

- Double Acting Power Unit
- Four 1/2" D-Rings
- Black Mod Wheels*
- All Lighting DOT Approved
- Molded Sealed Harness with Resistors
- 7-Way Receiver Female Plug with Adapter
- Powder Coat & Primer
- 32" Deck Height

BASE SPECS

WIDTH	LENGTH	GVWR	AXLES	TIRE/WHEEL	FRAME	WEIGHT
96	14	14,999	2 x 7,000 lb	235/80R16 8 Hole	10" I-Beam	5,302
96	16	14,999	2 x 7,000 lb	235/80R16 8 Hole	10" I-Beam	5,635
96	16	21,000	3 x 7,000 lb	235/80R16 8 Hole	10" I-Beam	5,780

*WEIGHT OF UNITS ARE APPROXIMATES ONLY AND SUBJECT TO CHANGE DEPENDING ON OPTIONS

DDG OPTIONAL FEATURES

CODE DESCRIPTION

Tandem 8k Axles
Solar Panel Charger
Wireless Remote
W91 Cold Weather Harness
J57 2 - 12k Hydraulic Jacks

D60 Deck Over Neck









32" Deck Height, 18" Fold Down Sides





102" Bed Width Bed Length

GVWR

24,900 lbs ____ 17,000 lbs

Load Capacity

STANDARD FEATURES

- 2 10.000 lb Premium Electric Brake Axles
- ST235/80 R16 LRE Radial Tires
- 12" 19lb I-Beam Frame ■ 12" 19lb I-Beam Riser
- 12" 19lb I-Beam Neck
- 48" 10 Ga Dump Sides
- 25k 2 5/16" Adjustable Gooseneck Coupler
- 2 10k Drop Leg Jacks

- Front Full Tool Box
- 3 Stage Telescopic Cylinder (12 tons x 144")
- T80 Tarp System (Front Mount Galvanized Manual)
- Dual Mud Flaps
- Sealed Wiring Harness
- D-Rings 3 x 5/8" (8 Each)
- Spare Tire ST 235/80 R16 LRE 10 Ply
- Stake Pockets

- Flow Control Valve
- 2" x 6" Top Rail & Up Right Tubing
- Side Step Plate & Ladder
- Heavy Duty Suspension System
- Heavy Duty 16" x 96" Slide-in Ramps
- Powder Coat & Primer
- 38" Deck Height

OPTIONAL UPGRADE IZK AXLES FOR 24,900 GVWR



96" Long 2 x 3 1/4" Tubing Ramps



Heavy Duty Suspension System



Side Step Ladder & Barn Doors



Square Bottom Floor



12" 19 lb Frame, Neck & Risers



Locking Battery & Pump Box

DHG MODEL

12" I-Beam Gooseneck Dump Trailer





83" Bed Width 167

Bed Length

22,000 lbs ____ 15,737 lbs

GVWR

Load Capacity

STANDARD FEATURES

- 2 10,000 lb Spring Axles (2 Elec. Brakes)
- ST235/75 R17.5 LRJ Radial Tires
- 12" I-Beam Frame
- 12" I-Beam Riser
- 12" I-Beam Neck
- 24" 10 ga. Dump Sides Std.

- Gooseneck Coupler 2 5/16 Adjustable Rd. 25k
- Heavy Duty 16" x 96" Slide-In Ramps
- Diamond Plate Fenders (Weld On)
- Jack Spring Loaded Drop Leg 2-10k
- Telescopic 12 tons x 144"
- Tarp System (Front Mount)

- Standard Wiring Harness
- D-Rings 3" x 5/8" Weld On (4ech) Std.
- Spare Tire Mt. (Weld On)
- Side Step Plate
- Powder Coat & Primer
- 36" Deck Height





3 Stage Telescopic Cylinder (12 tons x 144")



2 - 10k Drop Leg Jack



10k Super Single Spring Axles




3 Way Spreader Gate

DBG MODEL

14K Roll-Off Dump Trailer







Our DBG is our first ever roll-off dump trailer. Standard with 2 - 7k axles, 12" I-beam and a 20k winch and cable system. All backed by our industry leading Iron Clad Warranty. NOW AVAILABLE IN 20'!



48" 10GA Dump Sides



BOX CAPACITY (CUBIC YARDS)

SIZE	BASE
83x14	13
83x16	15
83x20	19

Bed Width

14' - 20' ____ **Bed Lengths**

GVWR

14,000 lbs ____ 9,330 - 9,602 lbs

Load Capacity

STANDARD FEATURES

- 2 7,000 lb Axles Straight (2 Elec. Brakes)
- ST235/80 R16 LRE Radial Tires
- 10" I-Beam Frame & Neck
- 12" Risers
- 2" x 4" Tube Deck
- 4" x 8" Tube Rear Bumper
- Spare Tire Mount

- 25K 2-5/16" Adjustable Coupler
- Diamond Plate Fenders (Bolt On)
- 2-10k Spring Loaded Drop-Leg Jacks
- Side Step Plate
- Standard Wiring Harness
- 20k Winch With Cable
- 60.75" Rail Width

- Flow Control Valve
- Tool Box for Winch With 2 Batteries
- Safety Chain On Deck
- Front Tool Box
- TH-520 Scissor Hoist
- 6" Oval LED Lights
- 36" Deck Height









Stackable Bins



Bumper Pull Option - DBB

RB BIN SPECIFICATIONS

- 2" x 4" Tube Frame
- 48" 10ga Dump Sides
- 59 3/4" x 83" (Width x Length)
- 10GA Reinforced Upper side
- 10GA Rigid Rail
- 1/4" Stacking Brackets
- 4 1/2" DIA Front & Rear Rollers

- Rear Barn Doors
- Stackable Bins
- Available in Black, Tan & Grey w/Primer Paint
- Front Mounted Tarp System
- 7" Stake Pockets
- 3" x 5/8" Weld-On D Rings

DCB MODEL

14k General Duty Dump





14' - 16' ____ 14,000 lbs ____ 10,040 - 10,370 lbs 83"

Bed Width

Bed Lengths

Load Capacity

STANDARD FEATURES

- 2 7,000 lb Axles Straight (2 Elec. Brakes F-Adj.)
- ST235/80 R16 LRE Radial Tires
- Slide-In Ramps 16" x 80"
- Scissor Hoist TH-516
- Tube 2" x 6" Frame
- Full Length Bed Runners
- 10 ga. Floor

- 18" 10 ga. Dump Sides
- Barn Door Gate
- 2 5/16 Adjustable 14k Auto Latching Coupler
- Diamond Plate Fenders (Weld On)
- 10k Drop Leg Jack
- Tarp System (Front Mount)
- Lighting LED (OVAL 6" & 3/4" w/ Grommet)
- Sealed Wiring Harness

- D-Rings 3" x 5/8" Weld On (4ech) Std.
- Spare Tire Mount (Weld On)
- Ranch Gray Powder Coat
- Side Wall Board Caps Optional
- Standard Tarp
- Lockable Front Toolbox
- Power Up/Down + Gravity Hydraulics
- 26" Deck Height

BASE SPECS

WIDTH	LENGTH	GVWR	AXLES	TIRE/WHEEL	FRAME	WEIGHT
60	10	7,000	2 x 3,500 lb	205/75R15 LRD	2"x4" Tube	2,191
72	12	9,990	2 x 5,200 lb	225/75R15 LRD	2"x6" Tube	3,020
83	14	14,000	2 x 7,000 lb	235/80R16 8 Hole	2"x6" Tube	3,630
83	16	14,000	2 x 7,000 lb	235/80R16 8 Hole	2"x6" Tube	3,960

*WEIGHT OF UNITS ARE APPROXIMATES ONLY AND SUBJECT TO CHANGE DEPENDING ON OPTIONS





Barn Door Gate



26" Deck Height & 20" 12ga Sides



16" x 80" Slide-In Ramps



DUB MODEL

4" Channel Dump Trailer







Taking the field by storm is the Norstar DUB. This first ever utility dump trailer comes standard with a hydraulic cylinder, 4' fold-in gate, adjustable coupler with the same heavy duty build that you have come to expect to get from Iron Bull.

3500k Axles

Hydraulic Cylinder



60"

Bed Width

10'

Bed Length

3,500 lbs ____

GVWR

2,023 - 2,464 lbs

Load Capacity

STANDARD FEATURES

- 1-3500 lb Axles (Idler)
- Tube 2" x 4" x 1/8" Rear Bumper
- Handle 3/8" x 5"
- Hydraulic Cylinder
- 12ga Steel Sides
- 48" Tail Gate (Tube 1" x 2" x 1/8" & 2" x 2" x 1/8")
- Spring 7/16" wire
- Diamond Plate Fenders
- 2" 7k Adjustable Auto Latching Coupler
- Flow Control Valve
- Jack Swivel Topwind 5k
- Standard Wire Harness & 3/4" Lights
- Front Toolbox
- Stake Pockets
- ST205/75 R15 (D) 8Ply Radial Tires
- Black Premium Primer and Paint
- 22" Deck Height



MODEL	GVWR	AXLES	TIRE/WHEEL	TONGUE	WEIGHT
DUB6010031	3,500	1 x 3,500 lb	205/75R15 8 Ply	3" Channel	1,477







Front Toolbox

12ga Steel Sides

48" Fold-In Gate



WHERE DURABILITY MEETS AFFORDABILITY



EDUIPMENT TRAILERS

DESIGNED FOR RELIABILITY, STRENGTH, AND EASE OF USE, MAKES THEM THE PERFECT PARTNER FOR TRANSPORTING HEAVY MACHINERY AND VEHICLES.

Built with a durable steel frame and reinforced decking, these trailers can handle even the most demanding loads. With features like secure tie-down points and easy-to-use ramps you can trust your equipment will stay safe and stable on the road. Whether for construction, farming, or landscaping, our equipment trailers provide a dependable solution for all your hauling needs.











Pg. 30

Pg. 32

Pg. 34

ETB14

- 16 26' Lengths 14,000 lbs GVWR

EWB14

- 18 24' Lengths 14,000 lbs GVWR

ETG14

- 20 44' Lengths 14,000 lbs GVWR

ETB MODEL

6" Channel Equipment Trailer





Deck Width

Deck Lengths

GVWR

16' - 26' ____ 14,000 lbs ____ 10,622 - 11,135 lbs

Load Capacity

STANDARD FEATURES

- 5", 6" or 8" Channel Tongue & Frame
- ST235/80 R16 LRE Radial Tires
- 2 5/16" Adjustable Auto Latching Coupler
- 3" Structural Channel Crossmembers
- 2.5 x 2.5 Front Bumper Rail
- Rub Rail & Stake Pockets
- Removable Diamond Plate Fenders
- Cambered Brake Axles
- 2 Electric Brake Axles
- Multi-leaf Slipper Spring Suspension
- Black Mod Wheels*
- 10k Drop-Leg Jack (7k on 5,500 lb axles)
- 18" x 5' Slide-in Ramps
- Treated Pine 2" x 8" Floor

- 4 Standard D-Rings
- Lifetime LED Lighting
- All Lighting DOT Approved
- Molded Sealed Harness with Resistors
- 7-Way Receiver Female Plug with Adapter
- Powder Coat & Primer
- 26" Deck Height

BASE SPECS

WIDTH	LENGTH	GVWR	AXLES	TIRE/WHEEL	TONGUE	WEIGHT
83	16	9,990	2 x 5,200 lb	225/75R15 6 Hole	5" Channel	2,535
83	18	9,990	2 x 5,200 lb	225/75R15 6 Hole	5" Channel	2,579
83	20	9,990	2 x 5,200 lb	225/75R15 6 Hole	5" Channel	2,757
83	16	14,000	2 x 7,000 lb	235/80R16 8 Hole	6" Channel	2,865
83	18	14,000	2 x 7,000 lb	235/80R16 8 Hole	6" Channel	2,965
83	20	14,000	2 x 7,000 lb	235/80R16 8 Hole	6" Channel	3,075
83	22	14,000	2 x 7,000 lb	235/80R16 8 Hole	6" Channel	3,153
83	24	14,000	2 x 7,000 lb	235/80R16 8 Hole	8" Channel	3,263
83	26	14,000	2 x 7,000 lb	235/80R16 8 Hole	8" Channel	3,378

*WEIGHT OF UNITS ARE APPROXIMATES ONLY AND SUBJECT TO CHANGE DEPENDING ON OPTIONS

ETB OPTIONAL FEATURES

CODE DESCRIPTION

07ES3 Third Spring Axle (Three Brake Axles) 24'+

082 Tandem 8k Axles02 102" Wide Deck

D06 2' Dove Tail & Slide In Ramps

D04 2' Dove & 5' Stand-Up Ramps

D07 3' Dove & Rampage Ramps

E02 Steel Floor


G01 Fork Holders

U50 Winch Plate 1/2"

W91 Cold Weather Harness

S02 Rear Supports (5k Swivel Jacks)

T46 Front Toolbox









102" Wide

Steel Floor

Stand-Up Ramps

Photos may include optional features.

EWB MODEL

8" I-Beam Equipment Trailer





83" _____ 18' - 24' ____ 14,000 lbs ____ 10,462 - 10,792 lbs

Deck Width Deck Lengths GVWR Load Capacity



BASE SPECS

WIDTH	LENGTH	GVWR	AXLES	TIRE/WHEEL	TONGUE	WEIGHT
83	18	14,000	2 x 7,000 lb	235/80R16 8 Hole	8" I-Beam	3,208
83	20	14,000	2 x 7,000 lb	235/80R16 8 Hole	8" I-Beam	3,298
83	22	14,000	2 x 7,000 lb	235/80R16 8 Hole	8" I-Beam	3,538
83	20	16,000	2 x 8,000 lb	235/80R16 8 Hole	8" I-Beam	3,660
83	22	16,000	2 x 8,000 lb	235/80R16 8 Hole	8" I-Beam	3,748
83	24	16,000	2 x 8,000 lb	235/80R16 8 Hole	8" I-Beam	3,968

*WEIGHT OF UNITS ARE APPROXIMATES ONLY AND SUBJECT TO CHANGE DEPENDING ON OPTIONS

STANDARD FEATURES

- Slide-in, Stand-up Ramps or Rampage Ramps
- 235/80 R16 Radial Tires
- 8" I-Beam Frame & Tongue (10 lbs/ft)
- 14,000 lb GVWR
- Tandem 7k Electric Brake Axles
- E-Z Lube Hubs
- Oversized Front Toolbox
- 10k Drop-Leg Bolt-On Jack

- 2" x 8" Treated Lumber Flooring
- Black Mod Wheels*
- Weld-On 3" D-Rings
- Removable 14Ga Diamond Plate Fenders
- 3" Structural Crossmembers on 16" Centers
- Integrated Tie-Downs on Front Bump Rail
- Weld-On 3/8" Safety Chains
- 2 5/16" Adjustable Auto Latching Coupler
- Lifetime LED Stop, Signal, Marker, & License Plate Lights
- 6 Leaf Spring Suspension
- DOT Reflective Tape
- Electric Breakaway Kit with Charger
- All Lighting DOT Approved
- Molded Sealed Harness
- Powder Coat & Primer
- 27" Deck Height



Stand-up Ramps



8k Available



Rampage Ramps



HD Stand-up Ramps



102" Wide Available



Oversized Front Toolbox

Photos may include optional features.

ETG MODEL

Gooseneck Equipment Trailer





20' - 32' ___ 14,000 lbs ___ 8,980 - 10,240 lbs

Deck Width

Deck Lengths

GVWR

Load Capacity

STANDARD FEATURES

- 10" I-Beam Neck and 12" Risers
- 235/80R16 Radial Tires
- 2 5/16" Adjustable Coupler
- 3" Structural Channel Crossmembers
- Rub Rail and Stake Pockets
- Removable Diamond Plate Fenders (83" wide)
- Cambered Brake Axles
- Multi-leaf Slipper Spring Suspension

- E-Z Lube Hubs
- 2 Electric Brake Axles
- 5' Slide-in Ramps
- 2 -10k Drop-Leg Jacks
- Treated Pine 2"x 8" Floor
- 4 Standard 3" D-Rings
- Black Mod Wheels*

- Locking Front Toolbox
- Lifetime LED Lighting
- All Lighting DOT Approved
- Molded Sealed Harness with Resistors
- 7-Way Receiver Female Plug with Adapter
- Powder Coat & Primer
- 26" Deck Height



WIDTH	LENGTH	GVWR	AXLES	TIRE/WHEEL	TONGUE	WEIGHT
83	20	14,000	2 x 7,000 lb	235/80R16 8 Hole	6" Channel	3,760
83	22	14,000	2 x 7,000 lb	235/80R16 8 Hole	6" Channel	3,770
83	24	14,000	2 x 7,000 lb	235/80R16 8 Hole	8" Channel	4,020
83	26	14,000	2 x 7,000 lb	235/80R16 8 Hole	8" Channel	4,310
83	28	14,000	2 x 7,000 lb	235/80R16 8 Hole	8" Channel	4,691
83	30	14,000	2 x 7,000 lb	235/80R16 8 Hole	8" Channel	4,770
83	32	14,000	2 x 7,000 lb	235/80R16 8 Hole	10" Channel	5,020
83	32	21,000	3 x 7,000 lb	235/80R16 8 Hole	10" Channel	5,156
83	34	21,000	3 x 7,000 lb	235/80R16 8 Hole	10" Channel	6,375
83	36	21,000	3 x 7,000 lb	235/80R16 8 Hole	10" Channel	6,600
83	38	21,000	3 x 7,000 lb	235/80R16 8 Hole	10" Channel	6,900
83	40	21,000	3 x 7,000 lb	235/80R16 8 Hole	10" Channel	7,400
83	42	21,000	3 x 7,000 lb	235/80R16 8 Hole	10" Channel	7,620
83	44	21,000	3 x 7,000 lb	235/80R16 8 Hole	10" Channel	7,845

*WEIGHT OF UNITS ARE APPROXIMATES ONLY AND SUBJECT TO CHANGE DEPENDING ON OPTIONS

ETG OPTIONAL FEATURES

CODE DESCRIPTION

7 Tandem 8k Axles102 Wide Deck

D06
2' Dove Tail & Slide In Ramps
D08
4' Dove Tail & Slide In Ramps
D04
2' Dove & 5' Stand-Up Ramps
D13
4' Dove & Rampage Ramps

E02 Steel Floor G01 Fork Holders

J55 2 Speed Drop-Leg Jacks U52 Winch Plate 1/2" (in neck) W91 Cold Weather Harness

S02 Rear Supports (5k Swivel Jacks)

D60 Deck Over Neck









Rampage Ramps



7k Tandem Axles



DECKOVER TRAILERS

DESIGNED FOR EASE OF USE AND DURABILITY FOR ANY LOAD. WITH THEIR OPEN-TOP DESIGN, YOU CAN EASILY ACCESS THE CARGO AREA FOR EFFORTLESS LOADING AND UNLOADING.

If you're looking for a reliable and versatile trailer to help with your hauling needs, a deckover trailer is a great option. Deckover trailers are great for hauling wide loads. The cargo area can be adjusted to accommodate different sizes and shapes of items. They are ideal for transporting oversized objects that wouldn't fit on regular trailers.





FLG22

HD Low Pro Gooseneck

FHG22

Gooseneck Hydraulic Dove

- 28 40' Lengths
- 23,900 lbs GVWR

FDG14

14k 10" I-Beam Gooseneck

- 20 32' Lengths
- 14,000 lbs GVWR

20 - 40' Lengths23,900 lbs GVWR

36









Pg. 44

Pg. 46

Pg. 48

FDP14 14k 10" I-Beam Pintle

- 16 32' Lengths 14,000 lbs GVWR

FTG14 14k 12" I-Beam Gooseneck

- 25 32' Lengths 14,000 lbs GVWR

FLP22

- 20 40' Lengths 23,900 lbs GVWR

FLG22 MODEL

Gooseneck Low-Pro Equipment Trailer





Deck Width

20' - 40'

Deck Lengths

GVWR

___ 23,900 lbs ___ 14,415 - 17,824 lbs

Load Capacity

STANDARD FEATURES

- 12" I Beam Frame and Neck (19 lbs/ft)
- 235/80R16 Radial Tires
- · Low Pro Deck
- 2 5/16" Adjustable Coupler
- 3" Structural Crossmembers
- 2.5 x 2.5 Front Bumper Rail
- Lockable Full Neck Width Tool Box
- Rub Rail, Stake Pockets & Pipe Spools
- Standard Torque Tube & Underframe Bridge

- Heavy Duty Suspension System Standard
- 2 10k Electric Brake Axles
- Multi-leaf Slipper Spring Suspension
- E-Z Lube Hubs
- 25" Gooseneck Box
- 8' Slide-in Ramps
- 2 10k Drop-Leg Jack
- Treated Pine 2" x 8" Floor
- 4 Standard 3" D-Rings

- Black Mod Wheels*
- Spare Tire & Mount
- Lifetime LED Lighting
- All Lighting DOT Approved
- Molded Sealed Harness with Resistors
- 7-Way Receiver Female Plug with Adapter
- Powder Coat & Primer
- 34" Deck Height



WIDTH	LENGTH	GVWR	AXLES	TIRE/WHEEL	FRAME	WEIGHT
102	20	23,900	2 x 10,000 lb	235/80R16 8 Hole	12" (19lb/ft)	
102	22	23,900	2 x 10,000 lb	235/80R16 8 Hole	12" (19lb/ft)	6,076
102	24	23,900	2 x 10,000 lb	235/80R16 8 Hole	12" (19lb/ft)	6,376
102	25	23,900	2 x 10,000 lb	235/80R16 8 Hole	12" (19lb/ft)	6,526
102	26	23,900	2 x 10,000 lb	235/80R16 8 Hole	12" (19lb/ft)	6,676
102	28	23,900	2 x 10,000 lb	235/80R16 8 Hole	12" (19lb/ft)	6,976
102	30	23,900	2 x 10,000 lb	235/80R16 8 Hole	12" (19lb/ft)	7,276
102	32	23,900	2 x 10,000 lb	235/80R16 8 Hole	12" (19lb/ft)	7,626
102	34	23,900	2 x 10,000 lb	235/80R16 8 Hole	12" (19lb/ft)	7,996
102	36	23,900	2 x 10,000 lb	235/80R16 8 Hole	12" (19lb/ft)	8,396
102	38	23,900	2 x 10,000 lb	235/80R16 8 Hole	12" (19lb/ft)	8,796
102	40	23,900	2 x 10,000 lb	235/80R16 8 Hole	12" (19lb/ft)	9,485

^{*}WEIGHT OF UNITS ARE APPROXIMATES ONLY AND SUBJECT TO CHANGE DEPENDING ON OPTIONS

CODE DESCRIPTION

FLG22 OPTIONAL FEATURES

DESCRIPTION

OODL	DECOIM HON	OODL	DECOMM MON
10HS2	2 - 10,000 lb Electric Over Hydraulic Disc Axles	J55	2 Speed Drop-Leg Jacks
12ES2	2 - 12,000 lb Electric Brake Axles	J56	2 - 12k Hydraulic Jacks
12HS2	2 - 12,000 lb Electric Over Hydraulic Disc Brake	H72	6' Spread Axles
15ES2	2 - 15,000 lb Electric Brake Axles	K21	12" Crossmembers (per ft)
15AS2	2 - 15,000 lb Air Ride Axles	D60	Deck Over Neck
10ES3	3 - 10,000 lb Electric Brake Axles	T42	Additional Side Tool Box (ea.)
10HS3	3 - 10,000 lb Electric Over Hydraulic Brake Axles	W91	Cold Weather Harness
12ES3	3 - 12,000 lb Electric Brake Axles	T21	17.5" x 6.75" Tire Upgrade (ea.)
12HS3	3 - 12,000 lb Electric Over Hydraulic Brake Axles	U30	Weld On Ratchet Track Only (per ft)
D30	Rampage Ramps (2 - 40" Flip-Over Ramps w 5' Self Cleaning Dove)	U32	Weld On Ratchets Every 5' (per ft)
D35	5' Self Cleaning Dove Tail with Slide-in Ramps	U31	Weld On Track with Adjustable Ratchets Every 5'
D31	5' Self Cleaning Dove Tail with 2 Flip-Over Ramps	U52	Winch Plate 1/2" (in neck)
D32	5' Self Cleaning Dove Tail with 3 Flip-Over Ramps	T06	14-Ply 235/85 Tire Upgrade (ea.)



Tube Rear Support Stands

CODE

S01

Rampage Ramps



Triple Axle Configurations



2 - 12k Electric Brake Axles

Photos may include optional features.

FHG22 MODEL

Gooseneck Hydraulic Dove Trailer







Our FHG comes equipped with our patented revolutionary design of the traditional hydraulic dove tail and is sure to be the biggest workhorse in your stable.



102"
Deck Width

28' - 40'

Deck Lengths

GVWR

___ 23,900 lbs ___ 13,970 - 15,545 lbs

Load Capacity

STANDARD FEATURES

- 12" I-Beam Frame and Neck (19 lbs/ft)
- 235/80R16 Radial Tires
- 2 5/16" Adjustable Coupler
- 3" Structural Crossmembers
- Rub Rail, Stake Pockets & Pipe Spools
- Heavy Duty Suspension System Standard
- 2-10k Electric Brake Axles

- Multi-leaf Slipper Spring Suspension
- E-Z Lube Hubs
- Standard Torque Tube & Pipe Bridge
- Powder Coat & Primer
- Spare Tire & Mount
- 2 10k Drop-Leg Jacks
- Treated Pine 2" x 8" Floor

- 4 Standard 3" D-Rings
- Black Mod Wheels*
- Lifetime LED Lighting
- All Lighting DOT Approved
- Molded Sealed Harness with Resistors
- 7-Way Receiver Female Plug with Adapter
- 34" Deck Height

WIDTH	LENGTH	GVWR	AXLES	TIRE/WHEEL	FRAME	WEIGHT
102	28	23,900	2 x 10,000 lb	235/80R16 8 Hole	12" (19lb/ft)	8,355
102	30	23,900	2 x 10,000 lb	235/80R16 8 Hole	12" (19lb/ft)	8,605
102	32	23,900	2 x 10,000 lb	235/80R16 8 Hole	12" (19lb/ft)	8,880
102	34	23,900	2 x 10,000 lb	235/80R16 8 Hole	12" (19lb/ft)	9,130
102	36	23,900	2 x 10,000 lb	235/80R16 8 Hole	12" (19lb/ft)	9,405
102	38	23,900	2 x 10,000 lb	235/80R16 8 Hole	12" (19lb/ft)	9,655
102	40	23,900	2 x 10,000 lb	235/80R16 8 Hole	12" (19lb/ft)	9,930

*WEIGHT OF UNITS ARE APPROXIMATES ONLY AND SUBJECT TO CHANGE DEPENDING ON OPTIONS

FHG22 OPTIONAL FEATURES

CODE DESCRIPTION CODE DESCRIPTION

10HS2	2 - 10,000 lb Electric Over Hydraulic Disc Axles	K21	12" Crossmembers (per ft)
101102	2 10,000 ib Liceti ie evel i i valualie bise / txies	1 1 1	12 Crossifictingers (per it)

12ES2 2 - 12,000 lb Electric Brake Axles D60 Deck Over Neck

12HS2 2 - 12,000 lb Electric Over Hydraulic Disc Brake T42 Additional Side Tool Box (ea.)

15ES2 2 - 15,000 lb Electric Brake Axles J55 2 Speed Drop-Leg Jacks 15AS2 2 - 15,000 lb Air Ride Axles W91 Cold Weather Harness

10ES3 3 - 10,000 lb Electric Brake Axles T21 17.5" x 6.75" Tire Upgrade (ea.)

10HS3 3 - 10,000 lb Electric Over Hydraulic Brake Axles U30 Weld On Ratchet Track Only (per ft)

12ES3 3 - 12,000 lb Electric Brake Axles U32 Weld On Ratchets Every 5' (per ft)

12HS3 3 - 12,000 lb Electric Over Hydraulic Brake Axles U31 Weld On Track with Adjustable Ratchets Every 5' D96 9' Hydraulic Dove Tail with Cleats on OUTSIDE ONLY R90 Wireless Remote

D97 9' Hydraulic Dove Tail with Cleats FULL TAIL U52 Winch Plate 1/2" (in neck)

D98 9' Hydraulic Dove SELF CLEANING OUTSIDE ONLY T06 14-Ply 235/85 Tire Upgrade (ea.)

D99 9' Hydraulic Dove FULL SELF CLEANING

D95 9' Hydraulic Dove Tail Blackwood OUTSIDE ONLY J56 2 - 12k Hydraulic Jacks

H72 6' Spread Axles





Blackwood Floor Option



Up to 15k Axles



RONBULL

D98 Self Cleaning w/ Cleats Outside



102" Deck Width 20' - 32' ____ Deck Lengths

GVWR

14,000 lbs ____ 7,854 - 9,544 lbs

Load Capacity

STANDARD FEATURES

- 10" x 12lb I-Beam Frame
- 235/80R16 Radial Tires
- 2 5/16" Adjustable Coupler
- 3" Structural Channel Crossmembers
- 6" Tubing Outer Rails
- Rub Rail, Stake Pockets & Pipe Spools
- Diamond Plate Fender Plates

- Cambered Spring Axles
- Multi-leaf Slipper Spring Suspension
- Treated Pine 2" x 8" Floor
- 2 Electric Brake Axles
- Dual Stirrup Steps
- 2 10k Drop-Leg Jacks
- 8' Slide-in Ramps

- 4 Standard 3" D-Rings
- Black Mod Wheels*
- Lifetime LED Lighting
- All Lighting DOT Approved
- 7-Way Receiver Female Plug with Adapter
- Powder Coat & Primer
- 35" Deck Height

WIDTH	LENGTH	GVWR	AXLES	TIRE/WHEEL	FRAME	WEIGHT
102	20	14,000	2 x 7,000 lb	235/80R16 8 Hole	10" (12lb/ft)	4,456
102	22	14,000	2 x 7,000 lb	235/80R16 8 Hole	10" (12lb/ft)	4,672
102	24	14,000	2 x 7,000 lb	235/80R16 8 Hole	10" (12lb/ft)	4,968
102	25	14,000	2 x 7,000 lb	235/80R16 8 Hole	10" (12lb/ft)	5,230
102	26	14,000	2 x 7,000 lb	235/80R16 8 Hole	10" (12lb/ft)	4,868
102	28	14,000	2 x 7,000 lb	235/80R16 8 Hole	10" (12lb/ft)	5,040
102	30	14,000	2 x 7,000 lb	235/80R16 8 Hole	10" (12lb/ft)	5,960
102	32	14,000	2 x 7,000 lb	235/80R16 8 Hole	10" (12lb/ft)	6,146

*WEIGHT OF UNITS ARE APPROXIMATES ONLY AND SUBJECT TO CHANGE DEPENDING ON OPTIONS

FOGI4 OPTIONAL FEATURES

CODE DESCRIPTION

08ES2 2 - 8,000 lb Axles (2 Elec. Brakes) D30 5' Dove & 5' Rampage Ramps*

E02 Steel Floor

J55 2 Speed Drop-Leg Jacks U52 Winch Plate 1/2" (in neck)

D60 Deck Over Neck











Photos may include optional features.

^{*} Only available on 25' models and up

FDP14 MODEL

14k 10" I-Beam Pintle Equipment Trailer





102" Deck Width

Deck Lengths

GVWR

16' - 32' ____ 14,000 lbs ____ 8,456 - 9,912 lbs

Load Capacity

STANDARD FEATURES

- 10" I-Beam Frame and Tongue
- 235/80R16 Radial Tires
- 2 5/16" Adjustable Auto Latching Coupler
- 3" Structural Crossmembers
- Rub Rail, Stake Pockets & Pipe Spools
- 2 Electric Brake Axles
- Cambered Spring Axles
- E-Z Lube Hubs

- Multi-leaf Slipper Spring Suspension
- Full 102' Wide Deckover
- 8' Slide-in Ramps
- Dual Stirrup Steps
- 10k Drop-Leg Jack
- Treated Pine 2" x 8" Floor
- 4 Standard 3" D-Rings

- Black Mod Wheels*
- Lifetime LED Lighting
- All Lighting DOT Approved
- Molded Sealed Harness with Resistors
- 7-Way Receiver Female Plug with Adapter
- Powder Coat & Primer
- 35" Deck Height



WIDTH	LENGTH	GVWR	AXLES	TIRE/WHEEL	FRAME	WEIGHT
102	16	14,000	2 x 7,000 lb	235/80R16 8 Hole	10" (12lb/ft)	4,088
102	18	14,000	2 x 7,000 lb	235/80R16 8 Hole	10" (12lb/ft)	4,244
102	20	14,000	2 x 7,000 lb	235/80R16 8 Hole	10" (12lb/ft)	4,400
102	22	14,000	2 x 7,000 lb	235/80R16 8 Hole	10" (12lb/ft)	4,556
102	24	14,000	2 x 7,000 lb	235/80R16 8 Hole	10" (12lb/ft)	4,634
102	25	14,000	2 x 7,000 lb	235/80R16 8 Hole	10" (12lb/ft)	4,712
102	26	14,000	2 x 7,000 lb	235/80R16 8 Hole	10" (12lb/ft)	4,868
102	28	14,000	2 x 7,000 lb	235/80R16 8 Hole	10" (12lb/ft)	5,040
102	30	14,000	2 x 7,000 lb	235/80R16 8 Hole	10" (12lb/ft)	5,138
102	32	14,000	2 x 7,000 lb	235/80R16 8 Hole	10" (12lb/ft)	5,544

*WEIGHT OF UNITS ARE APPROXIMATES ONLY AND SUBJECT TO CHANGE DEPENDING ON OPTIONS

FOPI4 OPTIONAL FEATURES

CODE **DESCRIPTION**

07ES3 Third Spring Axle (Three Electric Brakes)

08ES2 2 - 8,000 lb Axles (2 Elec. Brakes) 5' Dove & 5' Rampage Ramps * D30

E02 Steel Floor

2 Speed Drop-Leg Jacks J55 Winch Plate (Floor) U50 E04 **Rough Oak Flooring** T46



^{*} Only available on 25' models and up







Photos may include optional features.



102"

20' - 34'

____ 14,000 lbs ____ 6,922 - 8,240 lbs

Load Capacity

Deck Width

Deck Lengths

GVWR

STANDARD FEATURES

- 12" x 14lb I-Beam Frame
- 235/80R16 Radial Tires
- 2 5/16" Adjustable Coupler
- 3" Structural Channel Crossmembers
- 6" Tubing Outer Rails
- Rub Rail, Stake Pockets & Pipe Spools
- Diamond Plate Fender Plates

- Cambered Spring Axles
- Multi-leaf Slipper Spring Suspension
- Treated Pine 2" x 8" Floor
- 2 Electric Brake Axles
- Dual Stirrup Steps
- 2 10k Drop-Leg Jacks
- 8' Slide-in Ramps

- 4 Standard 3" D-Rings
- Black Mod Wheels*
- Lifetime LED Lighting
- All Lighting DOT Approved
- 7-Way Receiver Female Plug with Adapter
- Powder Coat & Primer
- 37" Deck Height

WIDTH	LENGTH	GVWR	AXLES	TIRE/WHEEL	TONGUE	WEIGHT
102	20	14,000	2 x 7,000 lb	235/80R16 8 Hole	12" (14lb/ft)	4,240
102	22	14,000	2 x 7,000 lb	235/80R16 8 Hole	12" (14lb/ft)	4,710
102	24	14,000	2 x 7,000 lb	235/80R16 8 Hole	12" (14lb/ft)	5,180
102	25	14,000	2 x 7,000 lb	235/80R16 8 Hole	12" (14lb/ft)	5,760
102	26	14,000	2 x 7,000 lb	235/80R16 8 Hole	12" (14lb/ft)	5,947
102	28	14,000	2 x 7,000 lb	235/80R16 8 Hole	12" (14lb/ft)	6,135
102	30	14,000	2 x 7,000 lb	235/80R16 8 Hole	12" (14lb/ft)	6,510
102	32	14,000	2 x 7,000 lb	235/80R16 8 Hole	12" (14lb/ft)	6,885
102	34	14,000	2 x 7,000 lb	235/80R16 8 Hole	12" (14lb/ft)	7,078
102	36	21,000	3 x 7,000 lb	235/80R16 8 Hole	12" (14lb/ft)	7,440
102	38	21,000	3 x 7,000 lb	235/80R16 8 Hole	12" (14lb/ft)	7,815
102	40	21,000	3 x 7,000 lb	235/80R16 8 Hole	12" (14lb/ft)	8,189

*WEIGHT OF UNITS ARE APPROXIMATES ONLY AND SUBJECT TO CHANGE DEPENDING ON OPTIONS

FTGi4 OPTIONAL FEATURES

CODE DESCRIPTION

07ES3 Third Spring Axle (Three Electric Brakes)

08ES2 2 - 8,000 lb Axles (2 Elec. Brakes)

D30 5' Dove & 5' Rampage Ramps*

E02 Steel Floor

J55 2 Speed Drop-Leg Jacks U52 Winch Plate 1/2" (in neck)

E04 Rough Oak Flooring D60 Deck Over Neck





Photos may include optional features.

^{*} Only available on 25' models and up

FLP22 MODEL

22k Deckover Pintle Trailer





102" Deck Width

Deck Lengths

20' - 24' ___ 23,900 lbs ___ 15,744 - 17,630 lbs

GVWR

Load Capacity

STANDARD FEATURES

- 12" I Beam Frame (19 lbs/ft)
- 235/80R16 Radial Tires
- 60k Pintle Eye Coupler
- 3" Structural Crossmembers
- 2.5 x 2.5 Front Bumper Rail
- Rub Rail, Stake Pockets & Pipe Spools
- Standard Torque Tube & Underframe Bridge
- Heavy Duty Suspension System Standard
- 2 10k Electric Brake Axles
- Multi-leaf Slipper Spring Suspension
- E-Z Lube Hubs
- 8' Slide-in Ramps
- 2 10k Drop-Leg Jacks
- Treated Pine 2" x 8" Floor
- 4 Standard 3" D-Rings

- Black Mod Wheels*
- Lifetime LED Lighting
- All Lighting DOT Approved
- Molded Sealed Harness with Resistors
- 7-Way Receiver Female Plug with Adapter
- Powder Coat & Primer
- 34" Deck Height

WIDTH	LENGTH	GVWR	AXLES	TIRE/WHEEL	FRAME	WEIGHT
102	20	23,900	2 x 10,000 lb	235/80R16 8 Hole	12" (19lb/ft)	6,270
102	22	23,900	2 x 10,000 lb	235/80R16 8 Hole	12" (19lb/ft)	6,456
102	24	23,900	2 x 10,000 lb	235/80R16 8 Hole	12" (19lb/ft)	6,550
102	25	23,900	2 x 10,000 lb	235/80R16 8 Hole	12" (19lb/ft)	6,656
102	26	23,900	2 x 10,000 lb	235/80R16 8 Hole	12" (19lb/ft)	6,770
102	28	23,900	2 x 10,000 lb	235/80R16 8 Hole	12" (19lb/ft)	6,856
102	30	23,900	2 x 10,000 lb	235/80R16 8 Hole	12" (19lb/ft)	7,056
102	32	23,900	2 x 10,000 lb	235/80R16 8 Hole	12" (19lb/ft)	7,256
102	34	23,900	2 x 10,000 lb	235/80R16 8 Hole	12" (19lb/ft)	7,456
102	36	23,900	2 x 10,000 lb	235/80R16 8 Hole	12" (19lb/ft)	7,656
102	38	23,900	2 x 10,000 lb	235/80R16 8 Hole	12" (19lb/ft)	7,856
102	40	23,900	2 x 10,000 lb	235/80R16 8 Hole	12" (19lb/ft)	8,156

^{*}WEIGHT OF UNITS ARE APPROXIMATES ONLY AND SUBJECT TO CHANGE DEPENDING ON OPTIONS

FLP22 OPTIONAL FEATURES

CODE	DECCRIPTION	

10HS2	2 - 10,000 lb Electric Over Hydraulic Disc Axles
12ES2	2 - 12,000 lb Electric Brake Axles
12HS2	2 - 12,000 lb Electric Over Hydraulic Disc Brake
15ES2	2 - 15,000 lb Electric Brake Axles
15AS2	2 - 15,000 lb Air Ride Axles
10ES3	3 - 10,000 lb Electric Brake Axles
10HS3	3 - 10,000 lb Electric Over Hydraulic Brake Axles
12ES3	3 - 12,000 lb Electric Brake Axles
12HS3	3 - 12,000 lb Electric Over Hydraulic Brake Axles
D30	Rampage Ramps (2 - 40" Flip-Over Ramps w 5' Self Cleaning Dove
D35	5' Self Cleaning Dove Tail with Slide-in Ramps
D31	5' Self Cleaning Dove Tail with 2 Flip-Over Ramps
D32	5' Self Cleaning Dove Tail with 3 Flip-Over Ramps

CODE DESCRIPTION

Tube Rear Support Stands
2 Speed Drop-Leg Jacks
6' Spread Axles
12" Crossmembers (per ft)
Additional Side Tool Box (ea.)

T46 Tongue Mount Toolbox
W91 Cold Weather Harness

T21 17.5" x 6.75" Tire Upgrade (ea.)
 U30 Weld On Ratchet Track Only (per ft)
 U32 Weld On Ratchets Every 5' (per ft)

U31 Weld On Track with Adjustable Ratchets Every 5'

U50 Winch Plate (Floor)

T06 14-Ply 235/85 Tire Upgrade (ea.)





Photos may include optional features.

FLP50 MODEL

Super HD Pintle Trailer





STANDARD FEATURES

- 14" (26lb/ft) I-Beam Frame
- ST 215/75R17.5 LRH Radial Tires
- 2" x 8" Treated Wood Floor
- Dual 2-Speed 25k Jacks
- 6' Dove Tail with Spring Assist Ramps

Deck Lengths

- 6" Jr. I-Beam Crossmembers
- Heavy Duty Suspension System
- 2 10k Electric Brake Axles
- Multi-leaf Slipper Spring Suspension

GVWR

- E-Z Lube Hubs
- ABS on Front Axle
- 1" x 4" D-Rings
- Integrated Bumper Tie-Downs
- Black Mod Wheels*

- 60k Pintle Eye Coupler
- Lifetime LED Lighting
- All Lighting DOT Approved
- Molded Sealed Harness with Resistors

Load Capacity

- 7-Way Semi-Style Plug
- Powder Coat & Primer
- 37" Deck Height

5500 FM 38N, BROOKSTON, TX 75421 • NORSTARCOMPANY.COM

Deck Width

WIDTH	LENGTH	GVWR	AXLES	TIRE/WHEEL	FRAME	WEIGHT
102	25	50,000	3 x 22,500 lb	ST 215/75R17.5 LRH	14" (26lb/ft)	8,995
102	26	50,000	3 x 22,500 lb	ST 215/75R17.5 LRH	14" (26lb/ft)	9,050
102	28	50,000	3 x 22,500 lb	ST 215/75R17.5 LRH	14" (26lb/ft)	9,246
102	30	50,000	3 x 22,500 lb	ST 215/75R17.5 LRH	14" (26lb/ft)	9,450

*WEIGHT OF UNITS ARE APPROXIMATES ONLY AND SUBJECT TO CHANGE DEPENDING ON OPTIONS



Photos may include optional features.

FXG22 MODEL

22k Tandem Dual Deckover





Tandem Duals



12" 19lb I-Beam Neck

Norstar Gooseneck Trailers deliver the same quality, usablity and reliability as you've come to expect from IronBull. Decades of experience contributed to create one of the most durable trailers available on the market today. Norstar Goosenecks are built to haul and get you there and back again and again.



Deck Width

25' -40' Deck Lengths

GVWR

22,000 lbs ____ 13,005 - 15,210 lbs

Load Capacity

STANDARD FEATURES

- 2 10,000 Lb Electric Brake Axles
- ST235/80 R16 LRE 10 Ply. (Dual)
- 12" 19lb I-Beam Frame & Neck
- 6" Channel Side Rail
- 16" Crossmembers (3" 3.5lb C-channel)
- 5 1/2" Torque Tube
- 102" X 5' Self Cleaning Dove Tail w/ Rampage Ramps
- Under Frame Bridge
- Front Tool Box
- Rub Rails w/Stake Pockets & Pipe Spools
- 2-5/16" Gooseneck Coupler Adjustable Rd. 25K
- Treated Wood Floor
- Spring Loaded Drop Leg Jack 2-10K
- D-Rings 3" x 5/8" Weld On (4 ea)

- Spare Tire ST235/80 R16 LRE 10 Ply. (Dual)
- Mud Flaps with Norstar Logo (Dual Tires)
- Standard Wire Harness
- New Diamond Plate Steps
- Powder Coat & Primer
- One Year Warranty
- 32" Deck Height

WIDTH	LENGTH	GVWR	AXLES	TIRE/WHEEL	FRAME	WEIGHT
102	25	22,000	2 x 10,000 lb	ST 235/80R16 LRE	12" (19lb/ft)	6,790
102	26	22,000	2 x 10,000 lb	ST 235/80R16 LRE	12" (19lb/ft)	6,962
102	28	22,000	2 x 10,000 lb	ST 235/80R16 LRE	12" (19lb/ft)	7,297
102	30	22,000	2 x 10,000 lb	ST 235/80R16 LRE	12" (19lb/ft)	7,606
102	32	22,000	2 x 10,000 lb	ST 235/80R16 LRE	12" (19lb/ft)	7,893
102	34	22,000	2 x 10,000 lb	ST 235/80R16 LRE	12" (19lb/ft)	8,179
102	36	22,000	2 x 10,000 lb	ST 235/80R16 LRE	12" (19lb/ft)	8,400
102	38	22,000	2 x 10,000 lb	ST 235/80R16 LRE	12" (19lb/ft)	8,708
102	40	22,000	2 x 10,000 lb	ST 235/80R16 LRE	12" (19lb/ft)	8,995

*WEIGHT OF UNITS ARE APPROXIMATES ONLY AND SUBJECT TO CHANGE DEPENDING ON OPTIONS



Front Toolbox Between Neck



Spare Tire (Standard On Tandem Duals)



Rampage Ramps



LED Lighting



TILT TRAILERS


DESIGNED FOR HAULING VEHICLES WITH LOW GROUND CLEARANCE FOR NO HASSLE LOADING AND UNLOADING.

Go full tilt with your trailering! Our quality craftsmanship and extended range of optional features makes our tilt trailers the best on the market. IronBull gravity tilt decks offer a great alternative to ramps, steep loading angles and possible hang up points of traditional flat deck units.











Pg. 58 Pg. 56 Pg. 60

TWB14

• 20 - 24' Lengths

• 14,000 lbs GVWR

TLB14

• 16 - 26' Lengths • 14,000 lbs GVWR

TDP14

22 - 28' Lengths14,000 lbs GVWR







We have a new Bull on the market! It's our 8" I-Beam 102 wide tilt equipment hauler. Iron Bull Gravity Tilt Decks offer a great alternative to ramps, steep loading angles and possible hang up points of traditional flat deck units. 14,000 lbs of gross vehicle weight rating ensures you have enough capacity for your heaviest loads, as well as expert craftsmanship combined with top-tier components will ensure you have an effortless tow. It's a great fit for work and play.



20' - 24' ____ 14,000 lbs ____ 9,447 - 9,778 lbs

83"
Deck Width

Deck Lengths

KIRONBULL

GVWR

Load Capacity

STANDARD FEATURES

- 8" 10 lb I Beam Frame
- 235/80 R16 Radial Tires
- 14 Degree Tilt Angles
- 14k GVWR
- 4,400 lbs est Weight (20') Gravity Tilt
- Oversized Front Toolbox
- 2 7.000 lb Torsion Axles
- Cambered Torsion Axles
- 2 5/16" Adjustable Auto Latching Coupler

- 3" Structural Crossmembers
- Knife Edge Tail (1/4" Diamond Plate)
- Removable Diamond Plate Fenders
- Rub Rail and Stake Pockets
- 10k Drop-Leg Jack
- 4 Standard 3" D-Rings
- E-Z Lube Hubs
- Black Mod Wheels*
- 3" x 10" Cylinder with 1.5" Shaft

- Multi-Leaf Slipper Spring Suspension
- Treated Pine Floor
- Lifetime LED Lighting
- All Lighting DOT Approved
- Molded Sealed Harness with Resistors
- 7-Way Receiver Female Plug with Adapter
- Powder Coat & Primer
- 23" Deck Height



WIDTH	LENGTH	GVWR	AXLES	TIRE/WHEEL	STATIONARY	WEIGHT
83"	20	14,000	2 X 7,000 lb	235/80R16 8 Hole	4'	4,222
83"	22	14,000	2 X 7,000 lb	235/80R16 8 Hole	6′	4,376
83"	24	14,000	2 X ,7000 lb	235/80R16 8 Hole	8′	4,553

*WEIGHT OF UNITS ARE APPROXIMATES ONLY AND SUBJECT TO CHANGE DEPENDING ON OPTIONS

TWB OPTIONAL **FEATURES**

CODE **DESCRIPTION**

E02 Steel Floor

08ES2 Tandem 8k Axles

A36 Full Deck Tilt (Power Included) T06 14-Ply 235/85 Tire Upgrade (ea.)

102" Wide Deck (83" Between Fenders) 02

12" Crossmembers K21 E03 **Blackwood Floor** W91 **Cold Weather Harness** Winch Plate (Floor) U50








83" or 102" Wide



TLB MODEL

Low-Pro Tilt Trailer







Gooseneck Available

Our 83" wide 14k bumper pull is by far our most popular tilt model. With two 7k axles, tons of standard features and the option between gravity and power tilt, this model is a perfect fit for the contractor or weekend warrior.



83" Deck Width

16' - 26'Deck Lengths

14,000 lbs ___

9,344 - 10,285 lbs

GVWR

Load Capacity

STANDARD FEATURES

- 6" Channel Tongue (8.2 lbs/ft)
- 235/80 R16 Radial Tires
- 2 5200 or 7000 lb Torsion Axles
- 2 5/16" Adjustable Auto Latching Coupler
- 3" Structural Crossmembers
- 11 Degree Loading Angle
- Knife Edge Tail (1/4" Diamond Plate)
- Removable Diamond Plate Fenders

- Rub Rail and Stake Pockets
- 10k Drop-Leg Jack
- 4 Standard 3" D-Rings
- E-Z Lube Hubs
- Black Mod Wheels*
- 3" x 10" Cylinder with 1.5" Shaft
- Cambered Torsion Axles
- Multi-leaf Slipper Spring Suspension
- 2" x 8" Treated Pine Floor
- Lifetime LED Lighting
- All Lighting DOT Approved
- Molded Sealed Harness with Resistors
- 7-Way Receiver Female Plug with Adapter
- Powder Coat & Primer
- 22" Deck Height



WIDTH	LENGTH	GVWR	AXLES	TIRE/WHEEL	STATIONARY	WEIGHT
83	16	9,990	2 x 5,200 lb	225/75R16 6 Hole	0' (Power Tilt Only)	
83	18	9,990	2 x 5,200 lb	225/75R16 6 Hole	2'	
83	20	9,990	2 x 5,200 lb	225/75R16 6 Hole	4'	
83	16	14,000	2 x 7,000 lb	225/75R16 6 Hole	0'	3,715
83	18	14,000	2 x 7,000 lb	235/80R16 8 Hole	2'	3,869
83	20	14,000	2 x 7,000 lb	235/80R16 8 Hole	4'	3,957
83	22	14,000	2 x 7,000 lb	235/80R16 8 Hole	6′	4,112
83	24	14,000	2 x 7,000 lb	235/80R16 8 Hole	8′	4,354
83	26	14,000	2 x 7,000 lb	235/80R16 8 Hole	10'	4,656

*WEIGHT OF UNITS ARE APPROXIMATES ONLY AND SUBJECT TO CHANGE DEPENDING ON OPTIONS

TLB OPTIONAL FEATURES

CODE DESCRIPTION

V58 Power Up/Power Down

A36 Full Deck Tilt (Power Included)

02 102" Wide Deck (83" Between Fenders)

07ET3 Third Torsion Axle (Three Electric Brakes)

08ES2 Tandem 8k Axles K21 12" Crossmembers

E02 Steel Floor

E03 Blackwood Floor

W91 Cold Weather Harness

T46 Front Tool Box (Gravity Only) T06 14-Ply 235/85 Tire Upgrade (ea.)

U50 Winch Plate (Floor)



Knife Edge Tail



Full Power Tilt



Blackwood Flooring



102" Wide Deck Available



Photos may include optional features.

TDP14 MODEL

14k Deckover Tilt Pintle Trailer







Our TDP14 Deckover features an 8" I-Beam tongue and frame. 14k GVWR and dual hydraulic cylinders with optional scissor. The TDP is built to deliver maximum performance and versitility.



ALSO AVAILABLE IN GOOSENECK

102" Deck Width 22' - 30' Deck Lengths

GVWR

____ 14,000 lbs ____ 8,320 - 9,700 lbs

Load Capacity

STANDARD FEATURES

- 8" I-Beam Frame (10 lbs/ft)
- 235/80R16 Radial Tires
- 2 5/16" Adjustable Auto Latching Coupler
- 3" Structural Crossmembers
- 4" Tube Frame Runners
- Rub Rail, Stake Pockets & Pipe Spools
- Cambered Spring Axles

- Multi-leaf Slipper Spring Suspension
- E-Z Lube Hubs
- 2 Electric Brake Axles
- 10k Drop-Leg Jack
- Treated Pine 2" x 8" Floor
- 4 Standard 3" D-Rings
- Black Mod Wheels*

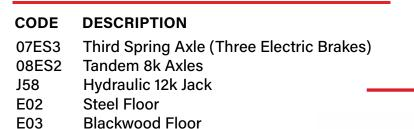
- Lifetime LED Lighting
- All Lighting DOT Approved
- Molded Sealed Harness with Resistors
- 7-Way Receiver Female Plug with Adapter
- Powder Coat & Primer
- Dual Cylinder Lift
- 35" Deck Height



WIDTH	LENGTH	GVWR	AXLES	TIRE/WHEEL	FRAME	WEIGHT
102	22	14,000	2 x 7,000 lb	235/80R16 8 Hole	8" I-Beam	4,300
102	24	14,000	2 x 7,000 lb	235/80R16 8 Hole	8" I-Beam	4,800
102	26	14,000	2 x 7,000 lb	235/80R16 8 Hole	8" I-Beam	5,070
102	28	14,000	2 x 7,000 lb	235/80R16 8 Hole	8" I-Beam	5,430
102	30	14,000	2 x 7,000 lb	235/80R16 8 Hole	8" I-Beam	5,680

^{*}WEIGHT OF UNITS ARE APPROXIMATES ONLY AND SUBJECT TO CHANGE DEPENDING ON OPTIONS

TOPI4 OPTIONAL FEATURES



K21 12" Crossmembers
E01 3" Adjustable Pintle Ring
T01 Weld on Spare Tire Mount
R01 Winch Plate 1/2" (in floor)
W91 Cold Weather Harness

V50

Scissor Hoist TH-516



102" FULL DECK WIDTH







UTILITY TRAILERS

WITH THEIR STURDY CONSTRUCTION AND AMPLE STORAGE SPACE, UTILITY TRAILERS ARE VALUABLE FOR HOMEOWNERS, LANDSCAPERS, AND SMALL BUSINESS OWNERS.

We are the leading manufacturer of high-quality utility trailers designed to meet the unique needs of our customers. A utility trailer can be a game-changer when completing tasks and transporting cargo. With us, you can rest assured that you're getting a high-quality, durable, and versatile trailer that will provide years of reliable use.













UTB03

• 12 - 14' Lengths • 3,500 GVWR

UTB07

- 14 18' Lengths 7,000 GVWR

UTB03 MODEL

Single Axle Utility Trailer



STANDARD FEATURES

- 1 3500 lb Axle (Idler)
- ST205/75 R15 (D) 8Ply
- Channel 4" x 4.5 lbs Frame & Tongue
- Angle 2.5" x 2.5" X 3/16" Crossmembers
- Tube 2" x 4" x 1/8" Rear Bumper
- Straight Deck (Std.)
- Tube Top Rail (Tube 2" x 2" x 1/8")
- 4' Fold-In Gate
- 4" Tail Gate w/ Springs (Tube 2" x 2" X 1/8" & Angle 2 1/2" x 2 1/2" x 3/16")
- Self-Retained Gate Pins
- Spring 7/16" wire

- DP Fender Step
- 2" A-Frame Coupler
- Jack Swivel Topwind 5k
- Teardrop Single Fender
- Treated Wood Floor
- C- Formed Front Bumper (Std.)
- Standard Wire Harness & 3/4" Lights
- Stake Pockets
- Tie Downs
- Spare Tire Mount
- Grey
- 21" Deck Height

Taking the field by storm is the Iron Bull UTB. Our beefed up utility trailer packs a serious punch and is available in single or tandem axle configurations with the same heavy duty build that you have come to expect to get from Iron Bull.



BASE SPECS

WIDTH	LENGTH	GVWR	AXLES	TIRE/WHEEL	WEIGHT
83	12	3,500	1 x 3,500 lb	ST205/75R-15 LRD	1,500
83	14	3,500	1 x 3,500 lb	ST205/75R-15 LRD	

*WEIGHT OF UNITS ARE APPROXIMATES ONLY AND SUBJECT TO CHANGE DEPENDING ON OPTIONS







83"

12' - 14'

3,500 lbs

2,000 lbs

Deck Width

Deck Lengths

GVWR

Load Capacity



Adjustable Coupler



4' Fold-In Gate



Fully LED Lighting With Fold-In Gate



UTB07 MODEL

Tandem Axle Utility Trailer

BASE SPECS

WIDTH	LENGTH	GVWR	AXLES	TIRE/WHEEL	WEIGHT
83	14	7,000	2 x 3,500 lb	ST205/75R-15 LRD	1,817
83	16	7,000	2 x 3,500 lb	ST205/75R-15 LRD	1,927
83	18	7,000	2 x 3,500 lb	ST205/75R-15 LRD	2,059

*WEIGHT OF UNITS ARE APPROXIMATES ONLY AND SUBJECT TO CHANGE DEPENDING ON OPTIONS



83"

14' - 18'

7,000 lbs

4,941 - 5,183 lbs

Deck Width

Deck Lengths

GVWR

Load Capacity

STANDARD FEATURES

- 2 3500 Lb Axles (1 Elec Brake & 1 Idler)
- ST205/75 R15 (D) 8Ply
- Channel 4" x 4.5LBS Frame & Tongue
- Angle 2.5" x 2.5" x 3/16" Crossmembers
- Tube 2" x 4" x 1/8" Rear Bumper
- Straight Deck (Std.)
- Tube Top Rail (Tube 2" x 2" x 1/8")
- 4' Fold-In Gate
- Treated Wood Floor

- 4" Tail Gate w/ Springs (Tube 2" x 2" x 1/8" & Angle 2 1/2" x 2 1/2" x 3/16")
- Self-Retained Gate Pins
- Spring 7/16" wire
- DP Fender Step
- Bumper Pull Adj 7k Coupler
- Jack Swivel Topwind 5k
- Teardrop Tandem Fender

- C- Formed Front Bumper (Std.)
- Standard Wire Harness & 3/4" Lights
- Stake Pockets
- Tie Downs
- Spare Tire Mount
- Grev
- Available 2nd Brake Axle
- 22" Deck Height



2" x 2" Top Tube Rail



Tear Drop Tandem Fender



C-Formed Front Bumper

PARTS



SIDE EXTENSIONS

CODE	DESCRIPTION

S43505552 24" Side Extensions 83" x 12' S43505550 24" Side Extensions 83" x 14' S43505551 24" Side Extensions 83" x 16'



CODE DESCRIPTION

S43505553 24" Side Extensions 60" x 10' S43505554 24" Side Extensions 72" x 10' S43505555 24" Side Extensions 72" x 12'



JACKS

CODE DESCRIPTION

S43002023BK Hydraulic 7k Jack Kit S43002009BK Gooseneck Hydraulic 12k Jack Kit S43002033BK Bumper Pull Hydraulic 12k Jack Kit S43002030 Gooseneck 2-speed Jack Kit S43002005 10k Gooseneck RH Jack S43002004 10k Gooseneck LH Jack S43002003 7k Jack, Bolt-On S43002040 10k Jack - DTB/DWB/EWB/FDP

S43002001 10k Jack - ETB/TLB 300200015 Jack Handle

COLD WEATHER WIRING HARNESSES

CODE	DESCRIPTION
301300081	Bumper Pull Dump Trailers
301300083	Gooseneck Dump Trailers
201200005	Coopenage Flot Red Trailers

301300085 Gooseneck Flat Bed Trailers 301300089 Bumper Pull Flat Bed Trailers

FRONT HARNESSES

CODE DESCRIPTION

301300002 Dump / Power Tilt Bumper Pull Front Harness

301300023 Dump Gooseneck Front Harness

301300015 Equipment & Gravity Tilt Bumper Pull Front Harness

301300084 Gooseneck Flat Bed Front Harness



7k Hydraulic Jack



12k Hydraulic Jack



Cold Weather Harness

HYDRAULICS

CODE	DESCRIPTION	CODE	DESCRIPTION
301400031	2-way Hydraulic Pump	301400033	KTI Solenoid
301400034	4-way Hydraulic Pump	301400040	KTI Solenoid - Molded Coils & Remote Attachement
301300090	KTI 2-Button Wireless Remote	301300016	5amp Charger
301300101	KTI 4-Button Wireless Remote	301300132	Solar Panel Charger
301300103	KTI Wired 2-Button Remote	301300202	Tuff Wireless Remote - 2 Button
301300111	KTI Wired 4-Button Remote	301300203	Tuff Wireless Remote - 4 Button
301300093	KTI 15' Remote Extensions Cable	301300200	12AMP Super Charger - REDARC

ADD-0115

CODE	DESCRIPTION	CODE	DESCRIPTION
300100003	Coupler 2-5/16"	250170065	Winch Plate for Gooseneck - RAW
300100002	Coupler 2"	300200011	Rear Stabilizer Jack for Equipment Trailers
300100002	Gooseneck Coupler, 2-5/16" 25K	S43002510	Rear Support Stands for Dump Trailers
300100009	Gooseneck Coupler, 2-5/16" 30K	302900010	6' Sliding Track for Ratchet Winch
303400001	Gooseneck Shocker Hitch	302900011	4" Ratchet Winch Sliding Track or Weld
303400002	Bumper Pull Shocker Hitch - 2" Receiver Tube	302900012	4" Strap w/ Flat Hook
303400003	Bumper Pull Shocker Hitch - 2-1/2" Receiver Tube	S43006001	Bolt on/Weld on Spare Mount
300100015	Universal Coupler Lock	S43006003	Front Bumper Spare Mount
300100017	Gooseneck Coupler Lock	S43006002	Stake Pocket Spare Mount
300100018	Gooseneck Setscrew Lock	300100019	Apex Adjsutable Coupler 2-5/16" 21k Rating
300400003	Mud Flap Iron Bull Tandem Axle Dual Wheel	300100021	Apex Adjsutable Coupler 2" 10k Rating
300400004	Mud Flap Iron Bull Tandem Axle Single Wheel	300100022	Apex Adjsutable Coupler 2-5/16" 25k Rating
301300163	Winch with Steel Cable 20,000 Lbs	300100020	Apex Adjsutable Coupler 2-5/16" 17k Rating
250170038	Winch Plate		

TOOLBOXES

CODE	DESCRIPTION	CODE	DESCRIPTION
S43004004BK	Butterfly Toolbox	S43610630BK	16H x 20D x 48L Side Mount Toolbox
S43004015BK	Secondary Tongue Mount Toolbox	S43004027BK	Gooseneck Stlye Top Open Angled Toolbox
S43004006GY	DWB Large Tonge Mount Toolbox	S43004007GY	EWB Large Tongue Mount Toolbox
S43004007GY	EWB Large Tongue Mount Toolbox	S43011010BK	96" Dunnage Rack
S43004034BK	DTB Large Tongue Mount Toolbox	S43004047BK	99" Dunnage Rack
S43610400BK	16H x 20D x 30L Side Undermount Toolbox	S43004046BK	Winch Toolbox
S43004037BK	16H x 12D x 30L Side Mount Toolbox	S43011011BK	Chain Rack

TIRES & WHEELS (available in silver or mod as well)

CODE	DESCRIPTION	CODE	DESCRIPTION
300300002	205/75R15 8ply Black Mod	300300014	235/85R16 14ply Black Mod
300300003	225/75R15 8ply Black Mod	300300011	235/85R16 14ply Dual Black Mod
300300001	235/80R16 10ply Black Mod	300300012	215/75R17.5 16ply Dual Black Mod
300300000	235/80R16 10ply Dual Black Mod	300300019	235/75/R17.5 18ply Super Single



WHERE DURABILITY MEETS AFFORDABILITY

V.02.25 5500 FM 38N, BROOKSTON, TX 75421 NORSTARCOMPANY.COM 903-784-8900